

SX1CH-22x4K Series

Explosion Proof Fixed Camera Housing

Integrated with 8MP [4K] 22x Optical Zoom Ventionex VX2 Sony Sensor Camera Module







SX1CH

SX1CH-W

Main Features



Marine grade AISI316L Stainless Steel material





Ex II 2 G Ex db op pr IIC T6 Gb / Ex II 2 D Ex tb op pr IIIC T80°C Db



IP 66 / 68



Vandal-proof IK10 ratings



Option for IEEE 802.3at PoE+



8MP [4K] Resolution 22x optical zoom lens



Motorized 6.4 - 138.5 mm



Option for LED illuminator available



Technical Data

General			
Certification	Ex II 2 G Ex db op pr IIC T6 Gb / Ex II 2 D Ex tb op pr IIIC T80°C Db		
Protection Level	IP 66 / 68, TVS 6000V Lightning Protection, Surge Protection and Voltage Transient Protection		
Operating Temperature	-40°C to 60°C		
Relative Humidity	≤95%		
Mechanical			
Body Material	AISI316L Stainless Steel		
Sight Glass Material	Window with hardened mineral clear tempered glass		
	Window with Germanium glass (for SX1CH-G and SX1CH-GL models)		
Overall Dimension (WxHxD)	Please refer to overall dimension drawings of each model.		
Weight	Approximate 25KG		
Internal Usable Size for Camera Module	Ø80 x 155 mm		
Cable Entry	2 x M25		
Electrical			
Operating Voltage	AC110-240V (0.5A - 1.10A), 50/60Hz Optional: IEEE 802.3at PoE+		
Power Consumption	Max 110W (110V), Max 120W (240V)		
Thermostatically Controlled Heater	T°C on: <10°C, T°C off: >10°C		
Optional			
Wiper Mechanism	Available for SX1CH-W and SX1CH-LEDW model		
LED Illumination	Up to 200 meters (Available for SX1CH-LED and SX1CH-LEDW model)		
Built in Fiber Optic Module	Single Mode or Multi Mode or Dual Mode (-SM or -MM or -DM model, please refer to below ordering info)		
Accessories			
Standard	Sunshield, Swivel Joints		
Optional	Wall Bracket		



IP Camera/Lens

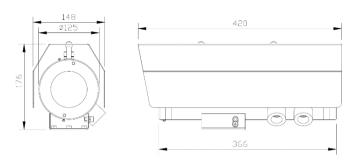
Camera		
Day/Night	Automatically removable IR-cut filter	
Shutter Time	1~1/10K s	
Noise Reduction	2DNR, 3DNR, NR by motion	
Image Settings	Color, Brightness, Sharpness, Contrast, White Balance, Exposure Control, Masking, Text Overlay	
Corridor Mode	Corridor Mode 90°, 180°, 270° rotation	
lmage		
Image Sensor	1/1.8" Progressive CMOS	
Effective Pixels	HxV = 3864x2180, 8MP [4K]	
Pixel Size	2.0 μm	
Lens	f =6.4 mm (wide) to 138.5 mm (tele), F1.5	
FOV	Horizontal: 64º (wide), 3º (tele)	Vertical: 37° (wide), 2° (tele)
Zoom	22x Optical zoom, digital zoom ready	
Min. Illumination	Color: 0.04Lux	B/W: 0.002Lux
Frame Rate (Maximum)	H265: HDR 4K @30fps + d1@30fps HDR 6M @30fps + 720p @30fps H264: HDR 4K @30fps + d1@30fps HDR 6M @30fps + 720p @30fps MJPEG: 1080p @30fps	
Compression Standard		ole a collec
Video Compression	H.265/H.264/MJPEG	
Video Streaming	Up to 4 individually configurable streams in H.265/ H.264/ MJPEG Configurable resolution/ frame rate/ bandwidth LBR/ VBR/ CBR in H.265/ H.264	
Network		
Security	User Authentication/ HTTPS/ IP Filter/ IEEE 802.1x	
Supported Protocols	ARP, PPPoE, IPv4/v6, ICMP, IGMP, QoS, TCP, UDP, DHCP, UPnP, SNMP, SMTP, RTP, RTSP, HTTP, HTTPS, FTP, NTP, DDNS	
ONVIF	Profile S/ G/ Q/ T conformant	
System Integration		
General Events	Motion Detection/ Tampering	
Intelligent Video Analytics	(optional upon request) Human, Vehicle & Object Detections for Tripwire / Intrusion / Loitering / Abandoned Object / Missing Object / Parking Detection / Crowd Detection	
Advanced Analytics	(optional upon request) Fire D	
Intelligent Platform	(optional upon request) Simpnify Unified Intelligent Platform Integration, Radar Tracking Integration	
General		
Storage	Support for microSD/ micro Support for reco	

 $^{{}^*\!}Analog\ camera\ and\ other\ camera\ module\ options\ are\ available\ upon\ request.$

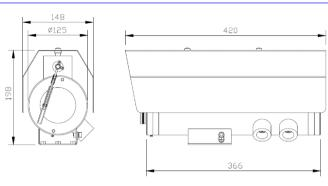
^{*}Thermal camera options are available for G model. Please contact us for the details



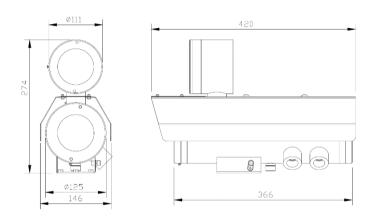
Outline Dimensions (mm)



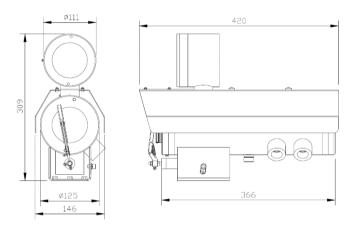
SX1CH Outline Dimensions



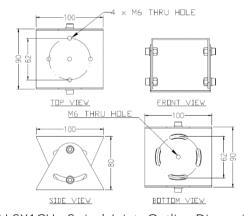
SX1CH-W Outline Dimensions



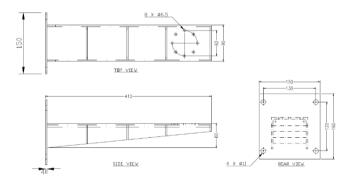
SX1CH-LED Outline Dimensions



SX1CH-LEDW Outline Dimensions

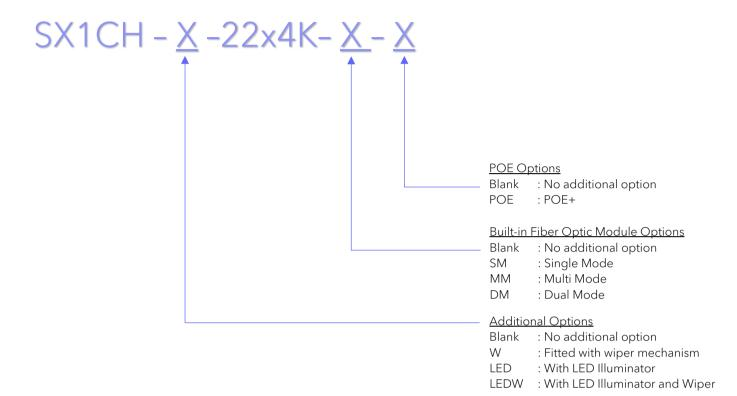


SJ-SX1CH - Swivel Joints Outline Dimensions



WB-SX1CH - Wall Bracket Outline Dimensions





Standard Accessories

SCH-SX1CH : Sunshield for Camera Housing (for SX1 series without LED illuminator)

SCH-SX1CH-LED: Sunshield for Camera Housing with LED illuminator (for SX1CH-LED and SX1CH-LEDW)

SJ-SX1CH : Swivel Joints

Optional Accessories

WB-SX1CH : Wall Bracket